

P.O. Box 3185 Mankato, MN 56002-3185 (507) 934-7700

www.ruralmn.org

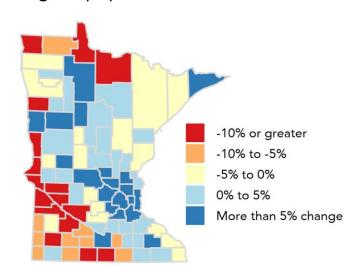
State of Rural 2020

An economic and demographic update

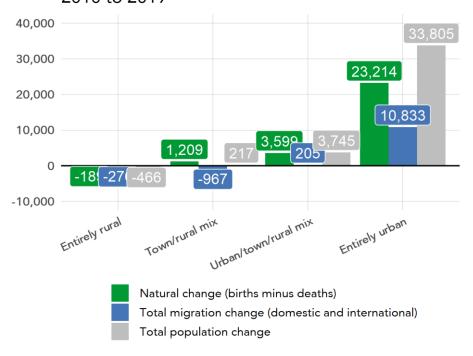
% change in population since 2010

Population Change

Population growth in Greater Minnesota is concentrated in larger metropolitandesignated counties such as Blue Earth, Stearns and Olmsted, the north central counties of Itasca, Cass and Hubbard, and in counties where there is a concentration of non-white populations, such as Kandiyohi and Mower.



Average annual components of population change, 2010 to 2019



Meanwhile, the most urban areas of the state, including the Twin Cities, have seen a significant increase in annual population gains compared to the previous decade, primarily due to a significantly larger international migration into these areas. Unless a similar trend of either growing domestic or international in-migration is seen in rural areas, most of rural areas of Minnesota is projected to continue losing population over the next 20 to 30 years.

To read the full report, visit our website at ruralmn.org.



P.O. Box 3185 Mankato, MN 56002-3185 (507) 934-7700

www.ruralmn.org

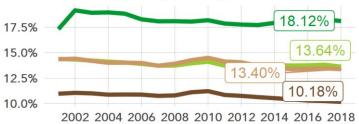
State of Rural 2020

An economic and demographic update

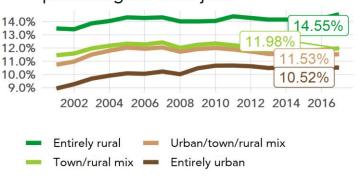
Economic Vitality

There are few significant differences in employment when comparing urban and rural areas. Education and health services along with trade, transportation, and utilities employ nearly 50% of the labor force in most of our counties, no matter how rural. Rural counties, however, have a higher percentage of people employed in agriculture and government jobs or are self-employed, while the Twin Cities area has a significant share of people employed in the professional and business services sector, such as management of companies, legal advice and representation and accounting.

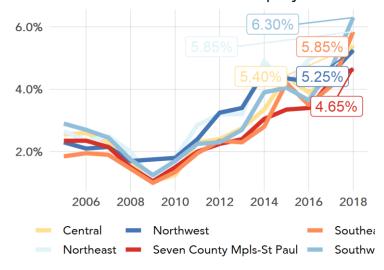




Non-employers/self-employed as a percentage of total jobs



Job vacancies as a % of employment



There continues to be significant opportunity for employment in regions outside of the Twin Cities seven-county metro. The highest job vacancy rates and largest increases in wages for job vacancies have occurred in Greater Minnesota.

To read the full report, visit our website at <u>ruralmn.org</u>.